Output Adaptor 4-20 mA

Output Adaptor 4-20 mA:

On the mainboard of the tank gauge, there is a slot with a small 4-pin contact strip. The Adaptor has to be plugged in and fixed with the M3 screw.

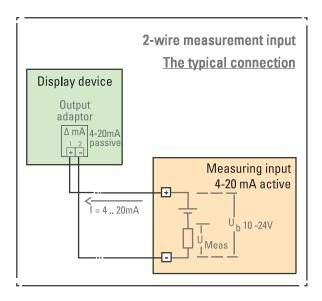


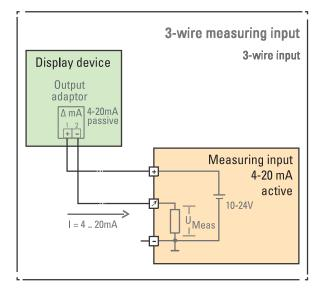
Connection Data:

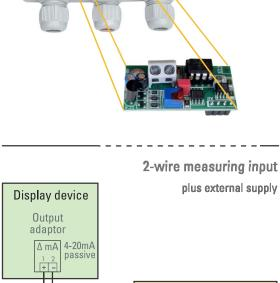
Output terminal: (1) plus (2) minus

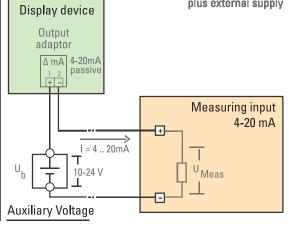
- Two-wire principle with operating voltage 10 24 V max.
- 4 mA = 0% tank capacity
- ... 12 mA = 50% tank capacity
- ... 20 mA = 100% tank capacity
- The signal characteristic is proportional to the liter inventory.

Standard:











Slot in device LX-2, LX-2-R, e-Litro

